

Speech/Language Virtual Learning

/b/ Lesson

May 2020



Sound System Lesson: May 2020

Learning Target:

Students will review production of the /b/ phoneme in isolation, in the initial position of words, in the final position of words, and in the medial position of words. Students will then practice the target words in short sentences. **Background:** This is a lesson to practice production of the /b/ sound to build on previous lessons.

- Students will review and practice producing /b/ in words, using pictures in this worksheet.
- Students will practice simple sentences, building on the previous lessons.


Let's Get Started!

WARM UP:

Watch this video for a song packed with "b" words!

https://www.youtube.com/watch?v=RoFz9V_BEG4

Touch Each Bubble and Say "b".



Practice:

Review and practice /b/ words at the beginning and end of words.

Initial /b/

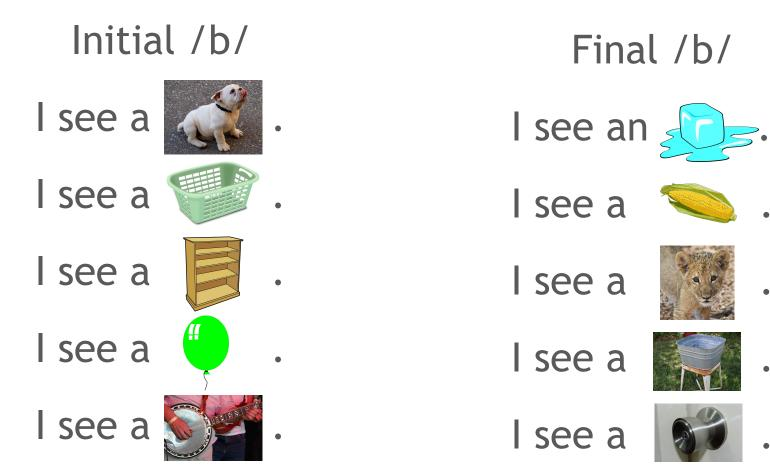
- 1. Bush
- 2. Bag
- 3. Back
- 4. Box
- 5. Beach
- 6. Bulldog
- 7. Basket
- 8. Bookcase
- 9. Balloon
- 10. Banjo

⊢ = New Words

Final /b/

- 1. Sob
 - 2. Swab
 - 3. Grab
 - 4. Club
 - 5. Rib
 - 6. Ice cube
 - 7. Corncob
 - 8. Lion cub
 - 9. Washtub
 - 10. Doorknob

Practice:

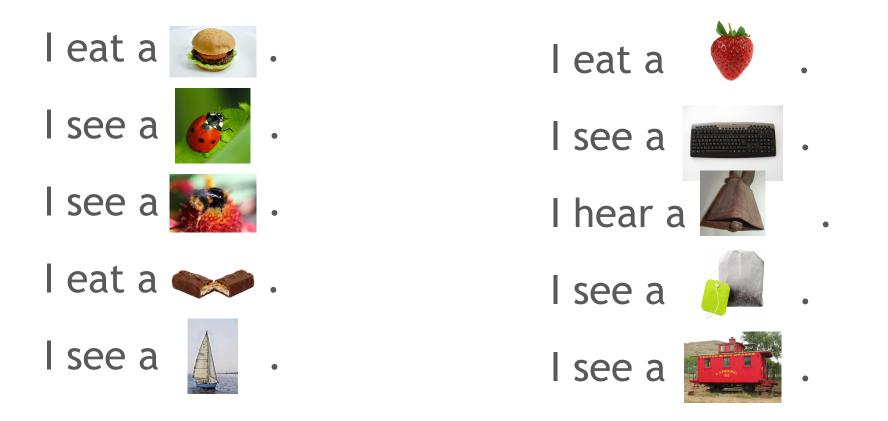


\bigstar New Words: /b/ in the Middle of words \bigstar

Medial /b/

- 1. Hamburger
- 2. Ladybug
- 3. Bumblebee
- 4. Candy bar
- 5. Sailboat
- 6. Strawberry
- 7. Keyboard
- 8. Cowbell
- 9. Tea bag
- 10. Caboose

Practice Medial /b/:



Activity:

Find the "b" foods!



Green Beans



Beef

Look in the newspaper grocery store ads. Find pictures of these foods that have a "b" in their name.







Bacon



Bananas

Activity:

Find more "b" foods!



Strawberries



Bologna

Look in the newspaper grocery store ads. Find pictures of these foods that have a "b" in their name.



Burrito



Blueberries



Tea bags

Self Check: Kids, how did you feel about this lesson?

- 1. Was this lesson?
 - easy
 - just righthard

2. Practice your sentences and keep practicing your /b/!

