

Speech and Language Virtual Learning /p/ Lesson

May 2020



Sound System Lesson: May 2020

Learning Target:

Students will increase phonemic awareness and produce the /p/ sound in all positions within short phrases.

Background: This is a worksheet to practice production of the /p/ sound.

- Students will participate in an auditory discrimination activity with minimal pairs.
- Students will then practice producing the /p/ sound in all word positions, using short phrases.

Warm up:

- A puppy song with lots of /p/ sounds! https://youtu.be/FXW8LxZ_H5w
- 2. A fun episode with more /p/ sounds! https://youtu.be/CGJQIZ Vgzc

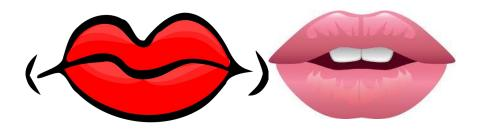
Time for a listening test

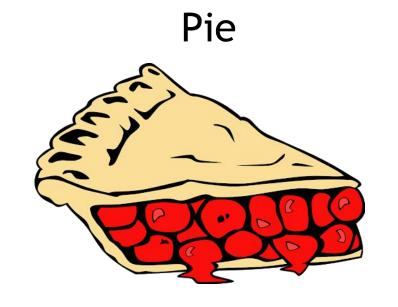
Mom or dad will read two words to you. Point to the one that has the /p/ sound!



Remember:

- Lips start out closed and together.
- Lips pop and blow air.
- Voice is off! It's a quiet sound.







Cap Cat



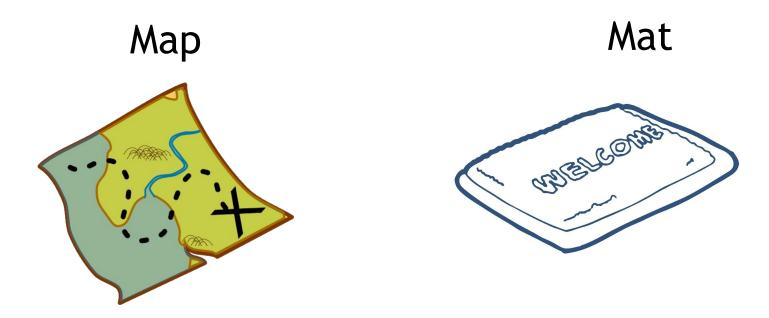


Supper



Summer









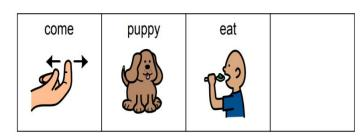
Answers: "Pie, cap, supper, map, pan"

Let's feed a puppy!

Feed the puppy using the bowls. Name the pictures as you go!

Then use the sentence strip to make sentences using the pictures!






Word list:

- 1. Pancake
- 2. Happy
- 3. Nap
- 4. Diaper
- 5. Help
- 6. Pie
- 7. Papa/grandpa
- 8. Grapes
- 9. Pants
- 10. Stop

Use this strip to make sentences with the bowls!

























Self Check:

Kids, how did you feel about this lesson?



1. Was this lesson?

- easy
- ☐ just right
- □ hard
- 2. What if you had another animal for a pet? What do you think it would eat?