2nd Grade Social Studies

April 14, 2020



Second Grade Social Studies

Lesson: April 14, 2020

Learning Target:

Students will learn important words to explain the 3 branches of government



Hello: Background:

This is a review lesson from the beginning of 2nd grade.

Branches of government

Let's Get Started.

- Warm Up Activities
 - O Watch the video:
 - The 3 Branches of Government
 - Think about these words:

government, legislative, executive, judicial, president, judge, bills, election

- Which words do you already know?
- Which words do you want to know more about?



Practice # 1


Vocabulary

Click on each picture to see the definition of the words.









Practice # 2

Vocabulary

Click on each picture to see the definition of the words.









Practice # 3

Can you remember...?

Think about the 8 words you just learned. Can you remember what they mean? Tell what each word means in your own words.



legislative



bill



executive



judicial



President



judge



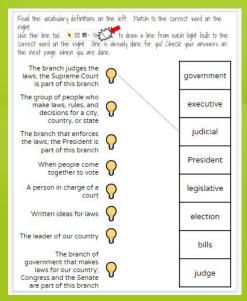
government



Practice on Your Own

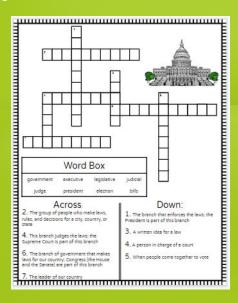
Click on the picture to take you to the activity.

- 1. Follow the directions on the page.
- 2. Check your answers when you are finished.



Practice on Your Own

Click on the picture to open the printable.



Self Check:

Go tell someone at home 3 new words you learned today and what the words mean.

- 1. Was this lesson...?
 - **Easy**
 - Just right
 - **Hard**
- 2. Keep thinking about these words this week, we will be using them as we continue learning about the branches of government.