

Math Calculation Virtual Learning

SPED Program Missing Number April 20, 2020



SPED Program Math Calculation Lesson: April 20, 2020

Learning Target: Students will be able to identify the missing number.

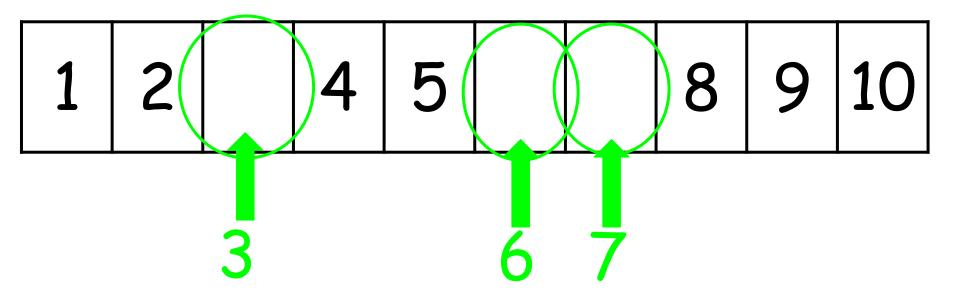
Background: This is a review lesson

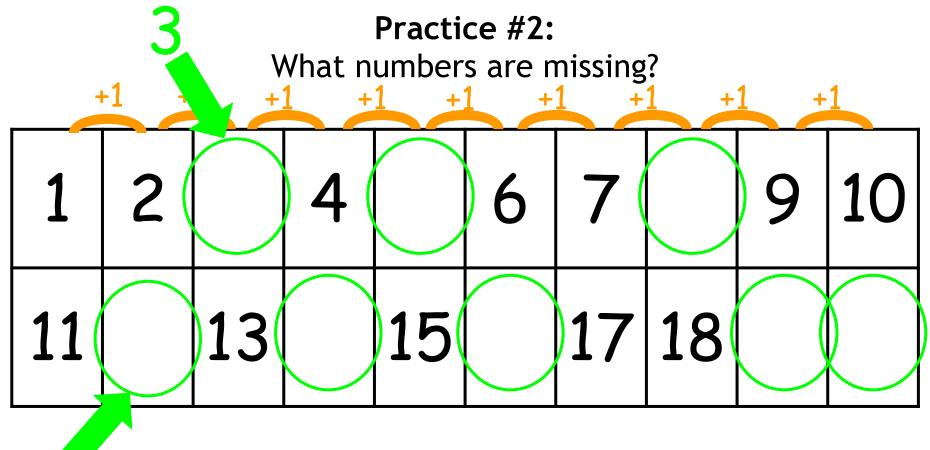
• Students learn to identify the missing number.

Let's Get Started: Watch Videos:

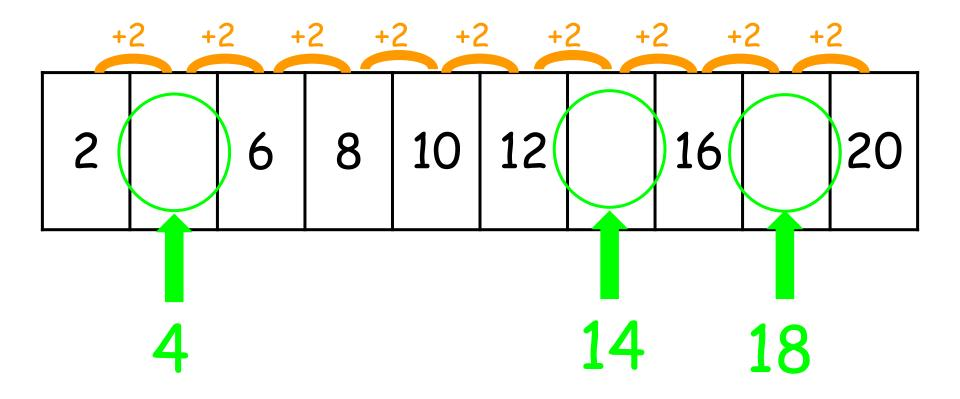
- 1. Missing Number
- 2. <u>Missing Numbers</u>

Practice #1: What numbers are missing?





Practice #3: What numbers are missing?



Practice on your own: Go to this website: Missing Number 100s Chart

1. Select either computer or tablet.



- 2. Then follow the directions in the game.
- 3. Ask your parents for help.



4. Great job!



MORE Practice on your own:

1	2	3	4		6	7	8	9	10
11		13	14	15			18	19	20
	22	23		25	26	27	28		
31	32		34		36	37		39	40
41		43	44	45			48	49	

MORE Practice on your own:

2	4		8	10	12		16	18	20
22		26	28		32	34	36		40

Practice:

Complete this <u>page</u> in your packet.

100 - Chant

100s Chart Fill in the missing numbers.										
1	2	3		5	6	7	8		10	
11	12	13	14	15	16		18	19	20	
21	22		24		26	27		29	30	
31	32	33	34	35	36	37	38	39		
	42	43		45	46	47		49	50	
51		53	54	55		57	58		60	
61	62	63	64		66	67	68	69	70	
	72	73	74	75		77	78	79	80	
81	82	83		85	86		88	89		
91		93	94		96	97	98	99	10 0	

Self Check: Go tell someone in your home your answers.

- 1. Was this lesson?
 - 🖵 easy
 - just righthard

2. Ask your family to give you some numbers to practice.

