

Math Problem Solving Virtual Learning

SPED Program

April 20th, 2020



Sped Program Math Problem Solving

Lesson: April 20th, 2020

Learning Target:

Students will tell time to the nearest 5 minutes and 1 minute

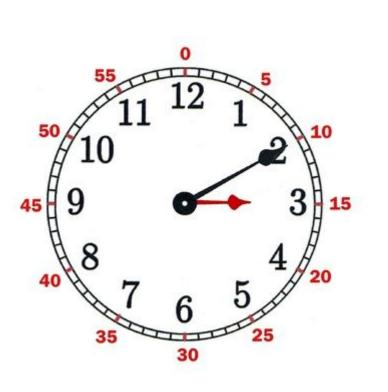
Background: This is a review lesson

Let's Get Started:

Watch Videos:

- 1. Telling time to five minutes.
- 2. BrainPop Jr: Telling time to the minute

Practice #1:

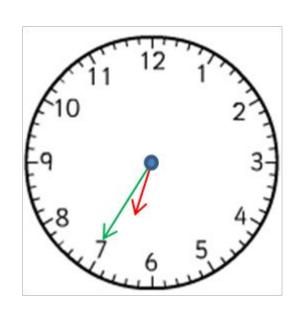


What time does the clock show?

2:02

3:10

Practice #2:



What time does the clock show?

7:35

6:35

Practice #3:



What time does the clock show?

11:20


11:15

Practice #4:



What time does the clock show?

10:10



Practice on your own: Go to this website: Telling time in 5 minutes intervals

1. Select either computer or tablet.



- 2. Answer questions as instructed. Click submit. If you are having trouble click "hint" for further guidance.
- 3. Ask an adult for help, if needed.



4. Great job!



MORE Practice on your own:

Go to this website: Telling time to the nearest minute

1. Select either computer or tablet.



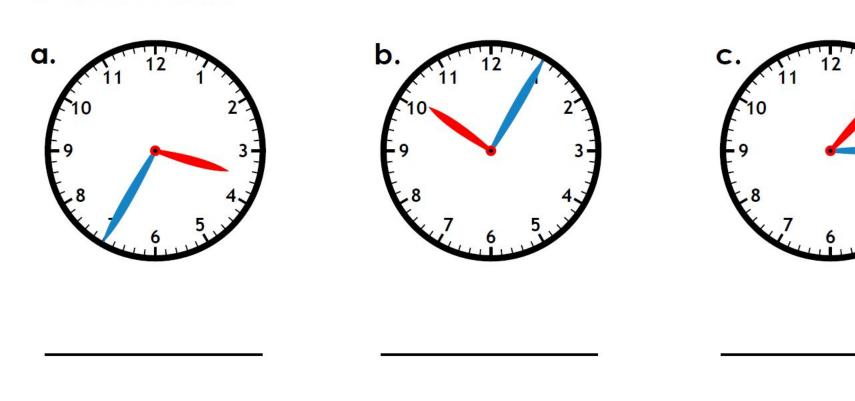
- (Directions)
- 3. Ask an adult for help, if needed.



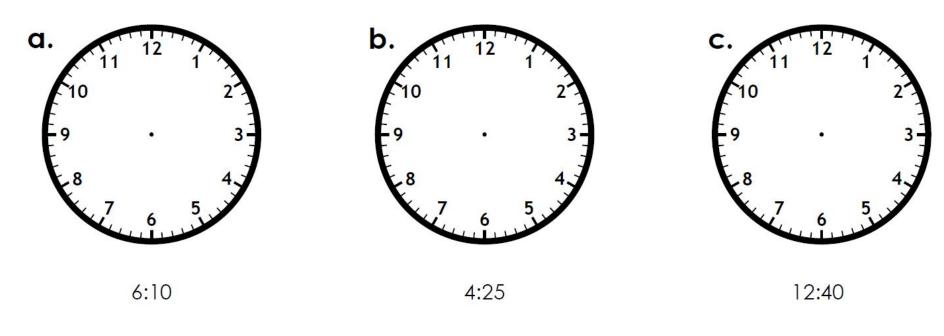
4. Great job!



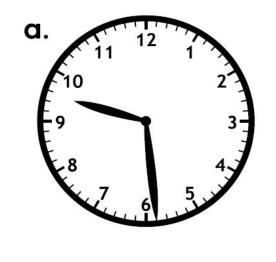
Write the time shown.

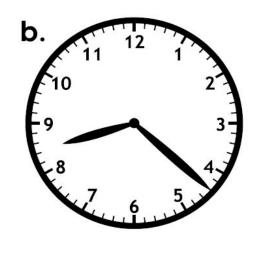


Draw the hands on the clocks to show the given time. Be sure the hour hand is shorter than the minute hand.



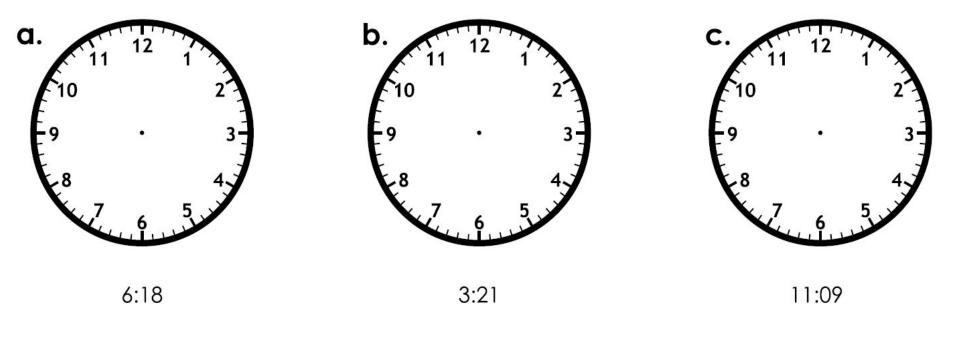
Write the time shown.







Draw the hands on the clocks to show the given time. Be sure the hour hand is shorter than the minute hand.



Self Check: Go tell someone in your home your answers.



- 1. Was this lesson?
 - easy
 - ☐ just right
 - □ hard

2. Find a clock or watch in your house and tell someone what time it is.