

# **Visual Art Virtual Learning**

Art Explorations - Cubism

May 13, 2020



# Art Explorations

Lesson: May 13, 2020

**Objective/Learning Target: You will be learning more about Picasso.** 



## Picasso

Yesterday we learned about Picasso's artwork and some of his personal life. Today we will be looking at his paintings of faces. As you can see they are not your typical portraits.

What do you see?

What is different about his portraits than what we are used to seeing?



### Picasso

This painting has two people in it. A man and a woman. Notice some of the features of the face are from a profile view and some are on a face on view.

Profile: eyes, ear, nose, eye brows, chin

Face on: lips, nostrils




### Picasso

Why did he paint this way?


Picasso said once that he did this because he was motivated by what he felt not what he saw.

Others believe it was so that he could educate his audience on his personal views about different people.

Whatever the reason, they definitely get attention and follow the Cubism theory.

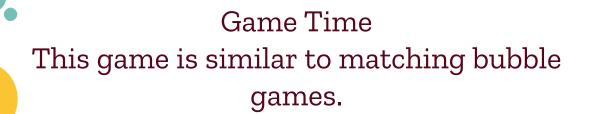


More Faces
Some are Picasso's others are
aspired from him.







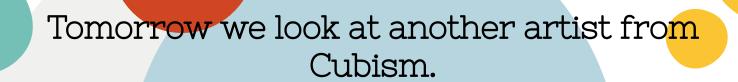


Go to this website:

https://artsology.com/picasso-portraits-pop-game.ph







Please email me if you have any questions.

shannon\_bown@isdschools.org